



TRENDS FOR LIFE

Aromatic Coffee Bean Grinder







2 YEAR GUARANTEE Model: 29105A

PLEASE READ ALL INSTRUCTIONS BEFORE USE

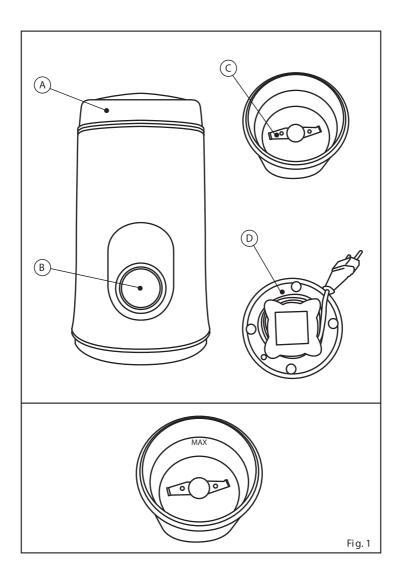
2 year guarantee





Dear customer,

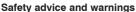
Many thanks for choosing to purchase a MELLERWARE brand product. Thanks to its technology, design and operation and the fact that it exceeds the strictest quality standards, a fully satisfactory use and long product life can be assured.



Description

- **A** Lid
- **B** On/off pushbutton
- C Blades
- **D** Cord housing





- Read these instructions carefully before switching on the appliance and keep them for future reference. Failure to follow and observe these instructions may result in an accident.
- Clean all the parts of the product that will be in contact with food, as indicated in the cleaning section, before use.

Use or working environment:

- The appliance should be used and mounted on a flat and stable surface.

Electric safety:

- Do not use the appliance if the cable or plug is damaged
- Ensure that the voltage indicated on the nameplate matches the mains voltage before plugging in the appliance.
- The appliance's plug must fit into the mains socket properly. Do not alter the plug. Do not use plug adaptors.
- Do not use the appliance if it has fallen on the floor, if there are visible signs of damage or if it has a leak.
- Do not force the electrical wire. Never use the electric wire to lift up, carry or unplug the appliance.
- Do not wrap the cable around the appliance.
- Ensure that the electric cable does not get trapped or tangled.
- Do not touch the plug with wet hands.

Personal safety:

- Before using the appliance ensure that the blades are properly fixed in place.

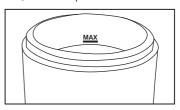
Use and care:

- Fully unroll the appliance's power cable before each cleaning the appliance.
- Do not use the appliance if the on/off switch does other liquid, or place it under a running tap. not work. During the cleaning process, take special
- Do not move the appliance while in use.
- Do not turn the appliance over while it is in use or connected to the mains.
- Do not fill appliance past MAX level indicator. (Fig.1)
- Disconnect the appliance from the mains when not in use and before undertaking any cleaning task.
- This appliance is for household use only, not professional or industrial use.
- This appliance is not a toy. Children should be supervised to ensure that they do not play with the appliance.
- This appliance is intended for adult use. Ensure that this product is not used by the disabled, children or people unused to its handling.
- This appliance should be stored out of reach of children and/or the disabled.
- check that the lid is closed properly before starting the appliance.
- Do not use the appliance with frozen goods or those containing bones.
- Do not use the appliance for more than 30 seconds at any one time.
- Any misuse or failure to follow the instructions for use renders the guarantee and the manufacturer's liability null and void.

Instructions for use

Use:

- Connect the appliance to the mains.
- Remove the protective cover.
- Fill with coffee beans.
- Put on the protective cover.
- Turn the appliance on using the on/off switch.
- -Do not exceed the Coffee Beans above the stainless steel bowl, above the plastic rim.



Once you have finished using the appliance:

- Stop the appliance by releasing the on/off button.
- Unplug the appliance from the mains.
- Wind up cable and insert into cable housing.
- Clean the appliance.

Cord housing

- This appliance has a cable compartment situated beneath the product.

Cleaning

- Disconnect the appliance from the mains and let it cool before undertaking any cleaning task.
- Clean the equipment with a damp cloth with a few drops of washing-up liquid and then dry.
 - Do not use solvents, or products with an acid or base pH such as bleach, or abrasive products, for cleaning the appliance
 - Do not submerge the appliance in water or any other liquid or place it under a rupping tap
- During the cleaning process, take special care with the blades, as they are very sharp.
- It is advisable to clean the appliance regularly and remove any food remains.
- If the appliance is not in good condition of cleanliness, its surface may degrade and inexorably affect the duration of the appliance's useful life and could become unsafe to use.

Anomalies and repair

- Take the appliance to an authorised technical support service centre if problems arise. Do not try to dismantle or repair without assistance, as this may be dangerous.
- If the connection to the mains has been damaged, it must be replaced and you should proceed as you would in the case of damage.

Ecology and recyclability of the product

- The materials of which the packaging of this appliance consists are included in a collection, classification and recycling system. Should you wish to dispose of them, use the appropriate public containers for each type of material.
- The product does not contain concentrations of substances that could be considered harmful to the environment.





